

## **Product information**

## Filter series F-MI3 · Filters



### **Description**

Filters are used in fluidic systems to protect sensitive components from damage due to contamination and particles. For the safe operation of micro annular gear pumps and their precision-machined rotors, the use of a 10 µm meshed filter is recommended. With compact filter units made out of corrosion-resistant materials, with high filtration performance and different mesh sizes, HNP Mikrosysteme offers suitable filter solutions for all of its pump series.

The filter series F-MI3 is available in three different configurations. The »inlet filter«, without an external housing, is directly immersed in the liquid. The »inline filters« are designed to be installed downstream in the feed line, i.e. directly before the pump. The maintenance-friendly »T-design« offers the advantage of changing the filter element without having to uninstall the filter from the feed line, and the option to open the bottom for releasing medium or emptying the filter. Also, it is possible to implement a sensor for filter monitoring. This allows to detect pending maintenance or cleaning of the filter as well as a closed supply line. In the »T-version« the sensor is directly adaptable, for straight filters it can be integrated by adding a separate mounting block. To avoid sedimentation and cross-contamination the filters have small dead volumes and are manufactured with smooth surfaces (Ra 0.8).

### **Advantages**

- Corrosion-resistant materials: stainless steel 316?or alloy C22 and FPM, FFPM or EPDM
- Metal filter elements: without solder or adhesives
- High filtration performance and small size: pleated filter elements for low pressure drops even at high flow rates and viscosities
- Wide configuration variety: different body shapes and body materials, filter fineness and sealing materials
- User-friendly and economical: filter elements can be cleaned or replaced



Technical data	
Туре	Inlet filter Inline filter (straight, T-shape)
Liquid temperature range	Inlet filter: -200 +275 °C [-328 +527 °F] Inline filter: -10 +140 °C (-50 +275 °C) * [+14 +284 °F (-58 +527 °F)] *
Differential pressure range	Inlet filter: - Inline filter: max. 20 bar [290 psi]
Operating pressure	Inlet filter: - Inline filter (straight): max. 200 bar [2900 psi] ** Inline filter (T-shape): max. 200 bar [2900 psi]
Seal materials	Inlet filter: - Inline filter: FPM, FFPM, EPDM
Materials	Inlet filter: stainless steel 316; optional: alloy C22 Inline filter (straight): stainless steel 316 Inline filter (T-shape): stainless steel 316; optional: alloy C22
Internal volume	Inlet filter: - Inline filter (straight): 65 ml [3.97 in³] Inline filter (T-shape): 84 ml [5.13 in³]
Dimensions (Ø x H)	Inlet filter: Ø 35 x 84 mm [Ø 1.378 x 3.307 in] Inline filter (straight): Ø 48 x 105 mm [Ø 1.890 x 4.134 in] Inline filter (T-shape): Ø 70 x 114 mm [Ø 2.756 x 4.488 in] (Servicing height for filter element exchange 205 mm [8.07 in])
Fluid connection	conical internal thread 3/8" NPT
Filter fineness	10 μm; optional: 3 μm, 25 μm, 40 μm, 100 μm ***
Filter area	135 - 150 cm <sup>2</sup> [20.9 - 23.3 in <sup>2</sup> ] ****
Weight	Inlet filter: approx. 175 g [6.17 oz] Inline filter (straight): approx. 1030 g [36.33 oz] Inline filter (T-shape): approx. 1700 g [59.97 oz]
Remarks	* depending on seal material  ** depending on operating temperature  *** depending on material  **** depending on filter fabric

### Notice

Even if single parameters are within the indicated performance range of technical data, certain parameter combinations may not be achievable. Single parameters may exceed their indicated performance range under adequate circumstances. For detailed evaluation please contact HNP Mikrosysteme. Actual performance may vary. Specifications are subject to change without notice. This document is subject to change without notice.

## **Accessories**

■ Filter Monitoring

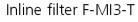
■ Flange connection HYG



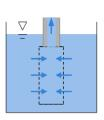
# Functional principle

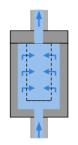


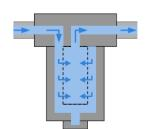
Inline filter F-MI3 (straight)

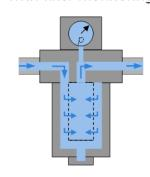


Inline filter F-MI3-T with filter monitoring

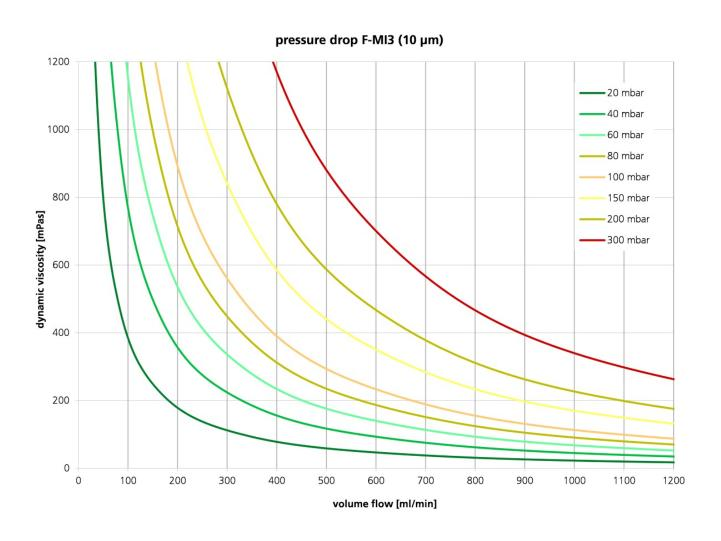








# Characteristics





### **Dimensions**

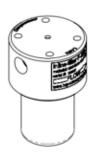


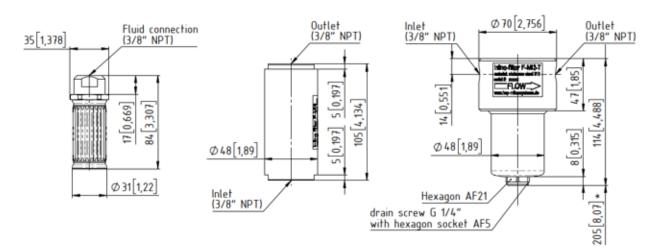
Inline filter F-MI3

Inline filter F-MI3-T

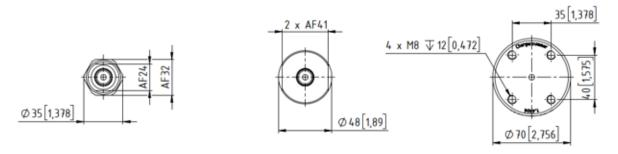








\* Servicing height for filter element exchange



Dimensions are millimeters next to [inches]

## Accessories

- Electrical heating module
- Filter monitoring
- Mounting bracket (for Inline filter in T-shape)



### Patents and trademarks

Micro annular gear pumps (and housings) are protected by assigned patents: EP 1 354 135 B1; US 7,698,818 B2; DE 10 2011 001 041 B4; CN 103 348 141 B; US 10,012,220 B2; CN 103 732 921 B; US 9,404,492 B2; US 6,520,757 B1.

 $HNPM^{@},\ mzr^{@},\ MoDoS^{@},\ \mu\text{-}Clamp^{@},\ \mu\text{Dispense}^{@},\ Centifluidic\ Technologies^{@},\ LiquiDoS^{@},\ smartDoS^{@},\ colorDoS^{@}\ are\ registered\ German\ trademarks\ of\ HNP\ Mikrosysteme\ GmbH.$ 

## Contact

HNP Mikrosysteme GmbH Bleicherufer 25 19053 Schwerin Germany T +49 385 52190-300 F +49 385 52190-333 sales@hnp-mikrosysteme.de

Last update 2023/07